





DPD 2022 3rd Quarter Report

Chief Patrice Andrews | November 22, 2022

Part 1 Violent Crime (January - September)

Part 1 Violent Crimes	3-Year Avg	2020 3Q	2021 3Q	2022 3Q	2021-22 % Change
Homicide	31	24	38	32	-16%
Rape	88	77	91	97	7 %
Robbery	418	427	362	465	28%
Aggravated Assault	1,092	1,277	1,108	890	-20%
Violent Crime Total	1,629	1,805	1,599	1,484	-7%

Shooting Incidents (January - September)

Year-to-Date	2021 3Q	2022 3Q	% Change 2021-2022	
Shooting Incidents	604	576	-5%	
Persons Shot	208	195	-6%	
Fatal	30	29	-3%	
Non-Fatal	178	166	-7 %	

Part 1 Property Crime (January-September)

Part 1 Property Crimes	3-Year Avg	2020 3Q	2021 3Q	2022 3Q	2021-22 % Change
Burglary	1,140	1,400	1,099	922	-16%
Larceny	5,461	5,654	5,408	5,322	-2%
Motor Vehicle Theft	574	673	479	570	18%
Property Crime Total	7,176	7,727	6,986	6,814	-2%

Part 1 Clearance Rates

Crime Category	DPD 2021	DPD 3Q 2022	FBI 2020
Homicide	48.0%	62.5%	49.0%
Rape	22.9%	22.7%	23.9%
Robbery	32.6%	20.0%	24.8%
Aggravated Assault	37.7%	37.0%	36.6%
Violent Crime Total	35.9%	31.3%	33.1%
Burglary	15.9%	16.1%	11.9%
Larceny	12.7%	12.3%	11.2%
Motor Vehicle Theft	11.2%	10.0%	9.3%
Property Crime Total	13.1%	12.7%	11.0%

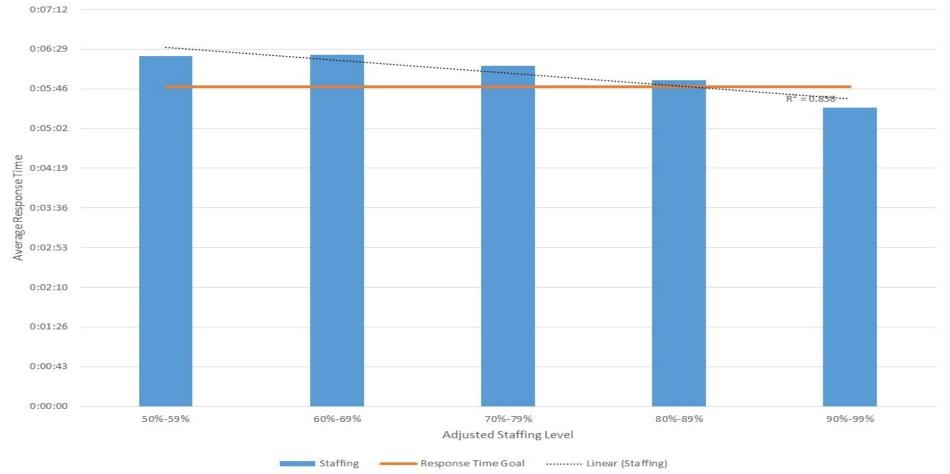
Priority 1 Calls for Service (CFS)

Response Times January - September 2022

6,619 Priority 1 calls for service YTD for 2022 – Up 9% from 3rd Quarter 2021

2022 YTD – Priority 1 Call Responses				
Average Response Time Targeted Average Response Time Target Met				
6 min 28 sec	5 min 48 sec	No		
% of Calls Answered In	Targeted % of Calls Answered In	Target Met		
Less Than 5 Minutes	Less Than 5 Minutes	Target Met		
49.9%	57.0%	No		

Average Response Time to Priority P Calls for Service as a Function of Adjusted Staffing Levels



Staffing at End of 3rd Quarter 2022 (September 30)



Durham Police Department Staff Departures (January - September)

Reason For Departure	2021	2022
Resignation	32	24
Retirement	20	28
Termination	3	4









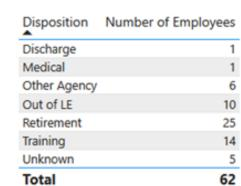


Calendar Year

2022

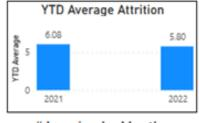
Reason For Leaving

All ~

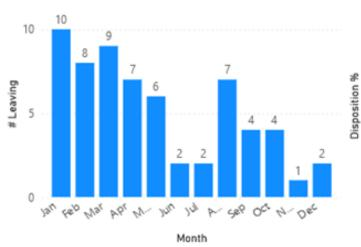


Police Sworn Attrition





Leaving by Month





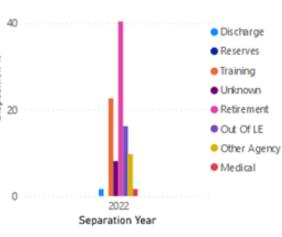
Select all

2-5

6-10

10+

% Disposition by Year



3rd Quarter Applicant Testing

2022 3 rd Quarter	Number of Applicants	Failed Written Test	Failed Physical Test	
White Male	9	1	0	
White Female	2	0	1	
African American Male	11	6	0	
African American Female	7	5	0	
Hispanic Male	6	3	0	
Hispanic Female	3	2	0	
Asian Male	0	0	0	
Asian Female	1	1	0	
Other Male	0	0	0	
Other Female	0	0	0	
Totals	39	18	1	

U-VISA REQUESTS BY QUARTER



Crime Area Target Team (CATT)

CATT Summary by Month	July	August	September	Totals
Community Referrals	6	5	5	16
Firearms Seized	18	25	10	53
Firearms Related Charges	25	22	11	58
Stolen Firearms Recovered	3	2	0	5
Felons in Possession	5	2	1	8
Traffic Stops	223	240	203	666
Refusal to Stop	10	6	9	25
Money Seized	\$304.00	\$0.00	\$1,955.00	\$2,259.00
Schedule II (grams)	35	19	335	389 g
Schedule VI (grams)	1,285	1,632	1,033	3,950 g

DPD Social Media



Facebook.com/DurhamPoliceDepartment



Instagram.com/thedurhampolice/



Twitter.com/TheDurhamPolice









